CULHCONNECTOR

Board-to-wire



Smallest SMT connector in the world which can be used in automotive application (Height: 3.5mm)

■ Features

Conforming to the Automotive Standard

It conforms to the automotive standard though it is small and low height. It is suitable for small space and high temperature environment.

●Low Height and Short Mating Length

Height: 3.5mm (Black SUS ver. is 3.8mm) Mating Length: 12.8mm, Pitch 1.8mm It is thin and reduces the occupied area.

● Right Angle type

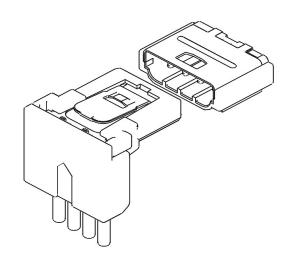
Structure which makes the wire to route under the product directly.

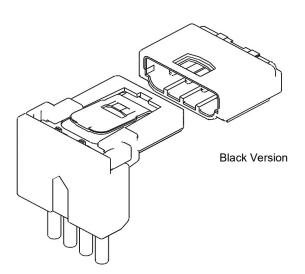
● Clear Lock Feeling

Using the metal lock, so it is possible to feel the click feeling in hand clearly though it is small.

Orimp Terminal Structure

It applies 3 contact points and improves contact reliability.



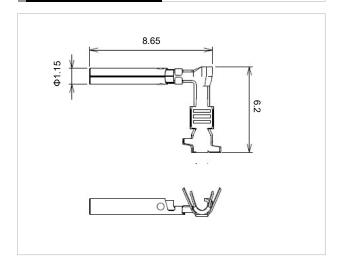


| ■ Specifications | | | | |
|------------------------|--|--|--|--|
| Item | Standard | Condition | | |
| ●Current rating | 5A AC·DC | Wire for more than 125°C• Applying AWG#22, All circuits | | |
| ●Operating voltage | e 150V AC • DC IEC60664-1, Pollution degree2 | | | |
| ●Temperature range | -40°C~+125°C | Including temperature rise in applying electrical current | | |
| ■Applicable wire | AWG#22 | Coating OD: Ф1.3mm max | | |
| ●Frame resistance | V-0 | UL94 | | |
| ●Contact resistance | Initial 10mΩ max | DC 100mA | | |
| ●Insulation resistance | 100MΩ min | DC 500V | | |
| ●Withstand voltage | No dielectric breakdown | AC 1,000V / min. | | |
| ●Vibration resistance | After endurance 15mΩ max | LV214 PG17 Severity 2 | | |
| ●Heat resistance | After endurance 15mΩ max | Under 125°C, Abandoned for 1,000 hours | | |
| ●Locking force | 130N min | In case pulling to mating direct | | |
| ●Halogen Halogen-free | | Meet the definition based on IEC61249-2-21 | | |

^{*}Compliant with ELV/RoHS2.

^{*}If you have any question, please contact JST.

Female terminal

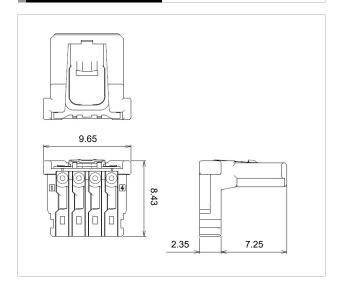


| | | Applicable wire size | | |
|------|------------------|----------------------|----------------------|-----------|
| Size | Model No. | Conductor (mm²) | Insulation O.D. (mm) | Q'ty/Reel |
| М | SRULH-A021GF-0.5 | 0.35 | 1.3 MAX | 8,000 |

Material and Finish

Copper alloy, Nickel-undercoated, Contact area; Gold-plated Barrel area; Tin-plated (Reflow treatment)

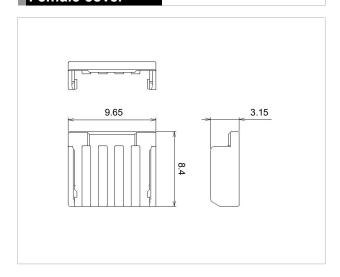
Female connector



| Circuits | Model No. | Lock color | Q'ty/box | |
|---------------------|------------------|-----------------|----------|--|
| | CULHRB-04V-1A-K | Metal stainless | 1.560 | |
| 4 | CULHRB-04V-1A-KK | Black stainless | 1,560 | |
| Material and Finish | | | | |

Housing: Poly-amide, Black, UL94V-0, Halogen-free Metal lock: Stainless

Female cover



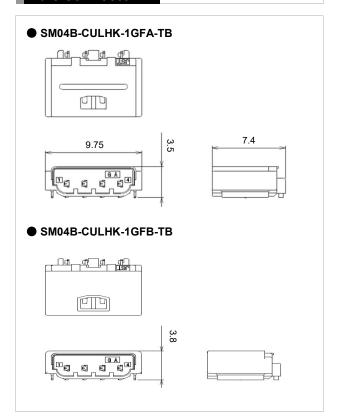
| Circuits | Model No. | Housing color | Q'ty/box |
|----------|----------------|---------------|----------|
| 4 | CULHCR-04V-A-K | Black | 20,000 |
| | | | |

Material and Finish

Housing: Poly-amide, Black, UL94V-0, Halogen-free

CULH CONNECTOR

Male connector



| Circuits | Model No. | Connector Upper Side Color | Q'ty/Reel |
|----------|---------------------|-------------------------------|-----------|
| 4 | SM04B-CULHK-1GFA-TB | Metal Stainless | 1.700 |
| | SM04B-CULHK-1GFB-TB | Black | 1,700 |

Material and Finish

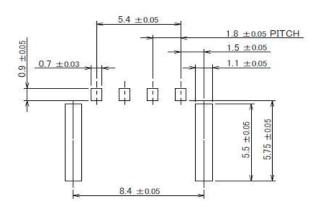
Housing: Poly-amide, Black, UL94V-0, Halogen-free

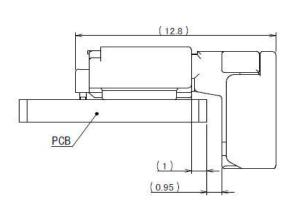
Metal shell: Stainless

Terminal: Brass, Nickel-undercoated, Contact area; Gold-plated

Solder tail; Tin-plated (Reflow treatment)

PC board layout, Assembly layout





Crimping machine, Applicator

| Strip terminal | Crimping | Crimp applicator MKS-L | | |
|------------------|----------|------------------------|----------------------------|--|
| Ourp terminal | machine | Dies | Crimp applicator with dies | |
| SRULH-A021GF-0.5 | AP-K2N | MK / SRULH-A021-05-C | APLMK SRULH-A021-05-C | |

Note: 1. Contact JST for details.

2. When crimping operation is conducted using an applicator and die set other than the above, JST cannot guarantee the performance of the terminal.